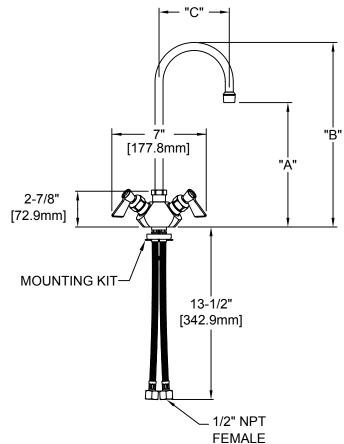
PRODUCT NAME:

SINGLE DECK DUAL CONTROL FAUCET

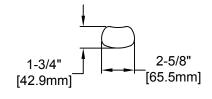
JOB NAME:

QUANTITY:

ITEM NO.:

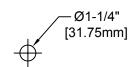


FOOTPRINT:



MODEL	DIM "A"	DIM "B"	DIM "C"
3115	10"	14"	5-1/2"
	[254.0mm]	[355.6mm]	[139.7mm]
1872	6"	9-1/2"	3-1/2"
	[152.4mm]	[241.3mm]	[88.9mm]

ROUGH-IN:



ANSI/A112.18.1M

□ _____ SPECIAL CONFIGURATION (CHECK BASE MODEL AND OPTIONS)

MODEL:

- □ 3115 W/ 12" SWIVEL GOOSENECK SPOUT
- ☐ 1872 W/6" SWIVEL GOOSENECK SPOUT

OPTIONS OR MODIFICATIONS:

- □ SUPPLY LINES (24" OR 36") CIRCLE LENGTH
- □ VANDAL RESISTANT KIT
- ☐ HANDLES (CROSS OR WRIST) CIRCLE STYLE
- □ OTHER

FEATURES:

- * SINGLE DECK, DUAL CONTROL
- * SWIVELING SEAT DISKS
- * HOT SIDE STEM RIGHT HAND
- * COLD SIDE STEM LEFT HAND
- * STAINLESS STEEL SEATS
- * STAINLESS STEEL SEAT SCREWS
- * STAINLESS STEEL HANDLE SCREWS
- * FLEXIBLE INLET HOSES

SYSTEM LIMITS

- * TEMP: 40°F MIN. TO 140°F MAX.
- * PRESSURE 200 PSI MAX. STATIC
- * 2.20 GPM AT 80 PSI

SHIPPING WEIGHT

* 4.75 LBS



FISHER MANUFACTURING COMPANY TOLL FREE: 800-421-6162 - FAX: 800-832-8238 information@fisher-mfg.com - www.fisher-mfg.com